

EDGE AHEAD
WITHOUT COMPROMISE



# 000€EC55

# EDGE AHEAD WITHOUT COMPROMISE

Are you managing high volumes and looking to move your productivity up a gear? Essilor has designed an innovative high-volume edger that offers compactness and productivity, without any compromise.

Pro-E<sup>TM</sup> 600 edger combines top-end precision and versatility with robustness and speed.

It offers an easy and cost-effective integration into any lab configuration.

Pro-E<sup>™</sup> 600 edger: the smart and unique solution for every forward–thinking lab manager.



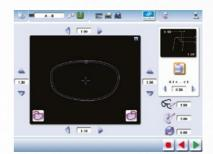


0

(6)

© cssilor





Pro-E<sup>™</sup> 600 edger is specifically designed for volumes. It raises the productivity standards of its category using whole new processes in all its cycles. Pro-E<sup>™</sup> 600 edger combines value for money with high volumes of quality mountings.

# DO IT ALL - EVEN THE MOST COMPLEX JOBS



Maximize your offer thanks to this edger that can process all jobs efficiently, even the most complex, including high curve, sport, safety, children's shapes and small B-size.

Bevel, mini-bevel, asymmetric and step bevel, groove, mix finishes, drill, chamfer and polish... Pro-E™ 600 edger can do it all.

### MAINTAIN WITH EASE



Eighteen months of field testing and engineering have delivered a highly robust solution. Long-life components and fast maintenance procedures maximize the edger's up-time, making  $Pro-E^{TM}$  600 edger a smart investment for all volume labs.



# INTEGRATE QUICKLY USE INSTANTLY

This compact edger fits right into every lab. It sits on the table top and requires no vacuum or compressed air, meaning no extra investment. Its intuitive, user-friendly interface, even for complex jobs, makes it immediately operational. It interfaces easily with laboratory management software (ISO 16284), and is connectable to Essilor tracer-blockers and Essibox®.



000 EC55

#### GET IT RIGHT FIRST TIME



Pro-E™ 600 edger meets the highest market standards in top-end precision, optimizing right-first-time rapid results in faultless sizing, axis control and aesthetic mountings. It combines the benefits of two lens edging techniques: quality finishing by abrasive wheels and scoring precision of milling with an innovative fast process. The best way to reduce rework and ultimately generate great customer satisfaction.





Pro-E™ 600 edger with tracer-blocker



Tracer-blocker with 2 Pro-E<sup>™</sup> 600 edgers

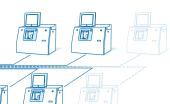
LMS



Pro-E™ 600 with a tracer-blocker + an additional Essilor edger



Customized system including multiple tracers, blockers, lab management software or Essibox®, and several Pro-E<sup>™</sup> 600 edgers



#### **FUNCTIONS**

Roughing: abrasive wheel



Roughing: mill

Mixed finishes

Materials

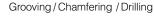






G)





Bevel/Flat-edge/Polishing









Specific bevels: asymmetric / mini / step







M'Eye Sign™ engraving



Option

Organic, Mid and High index, Polycarbonate, Trivex®, Tribrid™

PRO-E™600 EDGER

**Dimensions** Weight

L590 | P490 | H700 mm

95 kg

Power

220-240 V ~ 50/60 Hz 10A 100-120 V ~ 50/60 Hz 15A

Screen Color tiltable touchscreen | Size: 10" Connectivity

ISO 16284 (DCS 3.09 compatible)

Remote maintenance

Diagnostic | Settings | Updates

Ethernet network connectable –  $\mathsf{Essibox}^{\texttt{@}}$  and PC connection

C€Conformity marking

As improvements are made, these specifications are not contractually binding and may be modified without prior notice. Pro-E™ 600, Essibox®, Mr Blue® and M'Eye Sign™ are trademarks of Essilor International. Tribrid™ & Trivex® are trademarks of PPG

**ESSILOR** INSTRUMENTS **Division Instruments** 64 bis. avenue Aubert 94306 Vincennes Cedex - France

Tél.: +33 (0)1 72 94 71 00 Fax: +33(0)172947027 www.essilor-instruments.com



ESSILOR INTERNATIONAL - R.C.S. Créteil B712 049 618 - M01123-01-en-BrochurePro-E600A